



### **BRIEFING PRESENTATION**

This presentation is part of the Sporting and Supplementary Regulations and explains some major key points. Check also all other regulations and bulletins. Competitors are responsible for sharing this document with the team and mechanic.

**RESPECT:** is a feeling of admiration for someone or something elicited by their abilities, qualities, and achievements, no matter nationality, religious or gender.

READ MORE 





# TABLE OF CONTENT

- **Table of Content** 01
- Welcome 02
- Main Officials (1) 03
- Main Officials (2) 04
- Track Map 05
- (Non) Qualifying 06


READ MORE ----->



- Finals + Podium 08
- **Start Procedure** 09
- **Slow Procedure** 10
- Short Cuts & Blocking 11
- **Parc Ferme tires** 12
- General 13















## WELCOME at **KARTING DES FAGNES**

A circuit renowned throughout the world thanks to the organisation of international events, the Karting des Fagnes remains accessible to all.


Most of the current Formula 1 drivers have been on our track at some point. Hamilton, Alonso, Button, Kovalainen and Raïkkonen, all wore out their first suits in Mariembourg.

Mr. Thierry Lepinne and his entire staff welcomes all IAME SERIES BENELUX drivers. His team did an excellent job to be the host for the 1<sup>st</sup> edition of the 2025 IAME Series Benelux championship

Also, a very big thank you to Belgium's ASN the Royal Automobile Club Belgium.







## MAIN OFFICIALS (1)

### **Panel of Stewards**

Mr. Etienne Massillon (FRA) chairman Mr. Dominique JOUIN (FRA) member Mr. Bruno Giraldi (FRA) member

#### **Race Director**

Mr. Dave Ritzen (NED)

#### **Race Control**


Mr. Daniël Lampmann (DEU) Mr. Dennis Aendekerk (NED)

### **Judge of Fact**

Mr. Danny Desmet (BEL) track Mr. Alexandre Magis (BEL) front fairing Mr. Hans de Klein (NED) start control







## MAIN OFFICIALS (2)

### **Panel of Scrutineering**

Mr. Daniel Dejuniat (FRA) Mr. Claude Bertrand (FRA) Mr. Jean-Piere Laferme (FRA) **RACB Technical Delegate** 

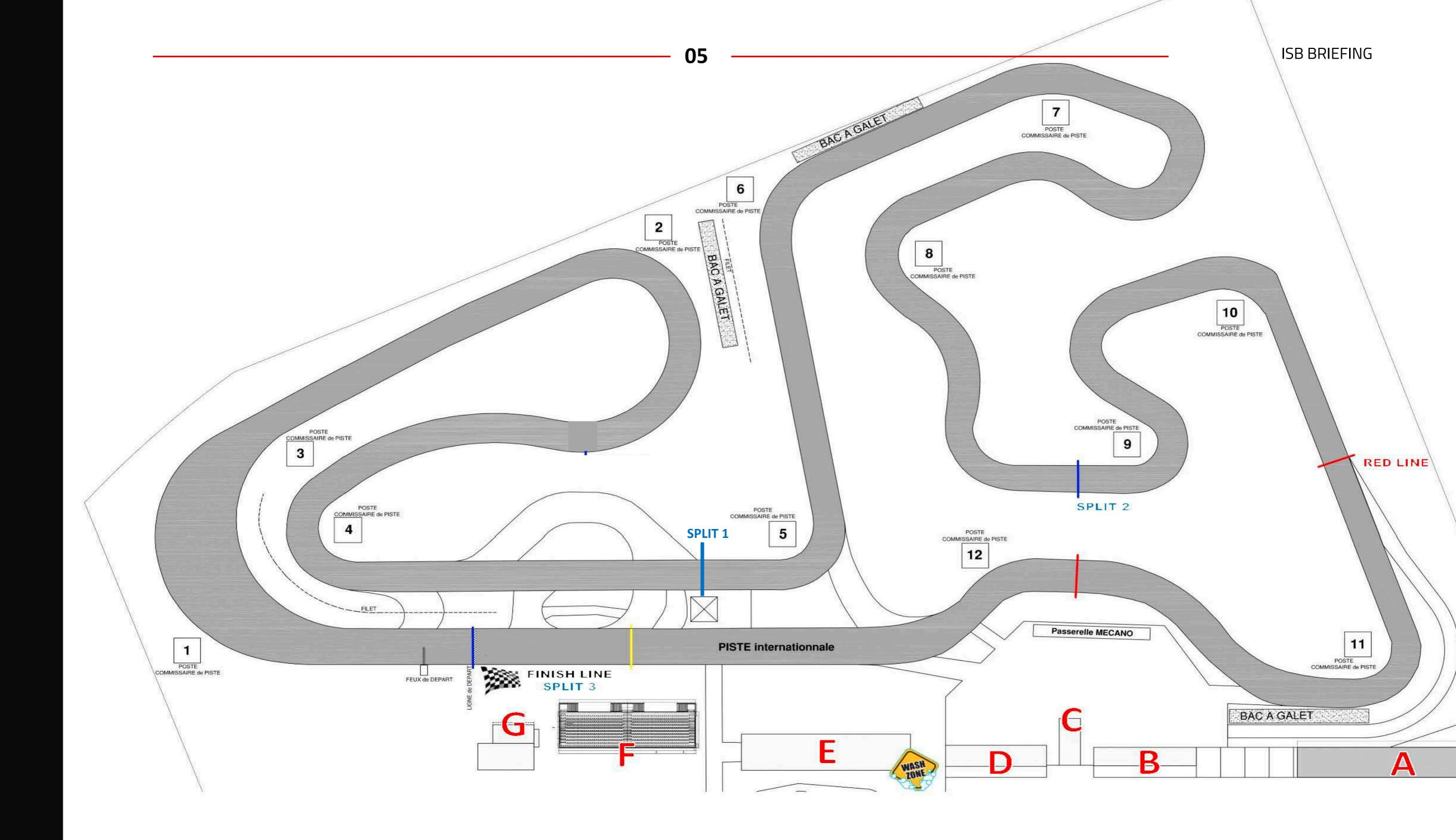
Mr. Liam Van De Wouver (BEL)


**Time Keeping** 

Mr. Meik Wagner (DEU) Ms. Ghita Kristensen (DEN)

#### **Servicing Parc / Pre Grid / TireParc**

Mr. Michael Franc (BEL) Mr. Peter Vanderheyden (BEL) Mr. Fabian Euchamps (BEL)





## NON QUALIFYING

### **DURATION OF SESSION: 10' MINUTES**

06

ALL KARTS MUST STARTS TO ROLL ON **NOTE: THE PRE-GRID WITHIN THE FIRST 45'SECONDS OF THE SESSION** 

## QUALIFYING


**DURATION OF SESSION:** 

6' MINUTES (5' MINUTES FOR X30 JUNIOR / X30 SENIOR)

NOTE: ALL KARTS MUST STARTS TO ROLL ON THE PRE-**GRID WITHIN THE FIRST 45'SECONDS OF THE** SESSION **TOO LATE? SANCTION: NO START ALLOWED** 







### HEATS **DURATION OF SESSION:** 10' MINUTES + 1 Lap (9'MINUTES + 1 Lap for IAME MINI & IAME MINI ROOKIE)

073

**NOTE:** 1 Warm-Up Lap + 1 Formation Lap Help or too late on the Pre-Grid? **SANCTION: START FROM REPAIR AREA: START IS ONLY ALLOWED WHEN START HAS BEEN GIVEN** 

### FINALS **DURATION OF SESSION:**

14' MINUTES + 1 Lap (11' MINUTES + 1 Lap for IAME MINI & IAME MINI ROOKIE)

**NOTE:** 1 Warm-Up Lap + 1 Formation Lap Help or too late on the Pre-Grid? **SANCTION: START FROM REPAIR AREA: START IS ONLY ALLOWED WHEN STARTS HAS BEEN GIVEN** 













### PODIUM

Top 3 drivers of the official result of the Final will be invited to the podium

**NOTE:** Race suit + Helmet is mandatory for the podium ceremony



## 01

#### Not able to follow in Warm-Up Lap

In case a driver slows down in the Warm-Up lap, for whatever reason, he is not allowed to wait until the grid will pass him (again) to take his original starting position back in the grid. At all times he must take his places back at the end of the grid. If it is a 'wrong' start the driver still must stay at the end of the grid...

02

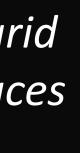
#### **Formation Lap**

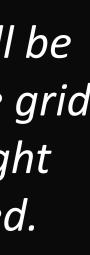
When approaching MP 6 the polesitter slows down to a reasonable speed limit, meaning that the grid will be compact and in two lines. Overtaking after the RED LINE is not allowed. Again, with reasonable speed the grid will line up to the startline. When the light switch from RED to OUT the start has been given. If a yellow light will flashes there will be a extra formation lap. In case there are two wrong starts the RED flag will showed. All karts must stop before the Yellow line. Karts standing on the pre-grid because of help or where not in time on the pre-grid must stay in the repair area.

03

**Red flag within the first 2 laps of the race** There will be a completely new start. Karts standing on the pre-grid because of help or where not in time on the pre-grid must take there originally grid position.











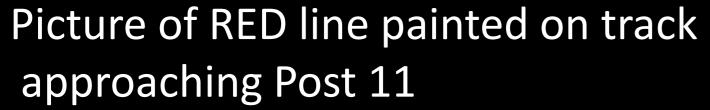
### **During Formation lap** No overtaking after the RED line



#### **During Formation lap**

Between Red line and Yellow line reasonable speed







Charles Sector And Sector And Sector

### **During Formation lap** RED lights are switched ON. Stay in the corridor.



01

### **During Formation lap**

RED lights & Orange flashing light are ON. One extra formation lap.





#### Picture of RED lights ON



#### Picture of Red light ON + Orange Flashing Light



### **During Formation lap**

After two 'false starts' RED Flag will be showed on Start line



### **During Formation lap** RED lights OFF: WE ARE RACING



### Picture of ALL light OFF

## SLOW PROCEDURE

# **Start of Slow procedure**

02

01

**Marshall Posts** Marshall posts will show the 'SLOW' board panel and a waved yellow flag. The leader of the race will slow down to a reasonable speed (compare with safety car situation in F1). Overtaking is strictly forbidden



### **Duration of Slow procedure**

There is no time limit to end the slow procedure. The slow procedure will end if soon as the track is back safe to race again

04

### **End of Slow procedure**


The YELLOW flashing light will be switched off at the Starting Line. The Marshall post will still show the 'SLOW' board panel, but now with a STATIONARY yellow flag, meaning that the next passing on the Starting line the GREEN flag could be showed.


If the GREEN flag will be showed on the Starting line we are racing again and overtaken is allowed.

## AT ALL TIMES THE RED FLAG CAN BE SHOWED

In case of a 'SLOW' procedure the YELLOW flashing light will be switched on at the Starting Line









## SHORT CUTS

01

### Warm Up Lap – Formation Lap – Out Lap be reported to the Stewards.



### **Qualifying – Heat – Final**

Every short cut, for whatever reason, with or without gaining position or time, will be penalized. Sanction: placed last in session.

## IMPEDING / BLOCKING



Qualifying

Impeding and/or blocking in Qualifying will be penalized with a drop down of 5 places.



### Heat – Final

Impeding and/or blocking in these sessions will be penalized. First time it will be a Warning Flag. Second time a 5 seconds Time Penalty will be given. A report to the Stewards if it is more than 2 times. They will review the video footages and will take a decision.

It is not allowed to do a short cut, for what ever reason, during these laps. If a driver makes a short cut it will







## PARC FERMÉ TIRES

### Voucher

Tires vouchers must be turned over in Parc Fermé. It is mandatory to fitt the tires on the rims in the Servicing Parc. Fitting tires on rims must be done DIRECTLY. It is not possible to this at a later stage during the event.

#### **Race tires**

All race tires, slicks & wets stays in Parc Fermé the entire event. The tires will be scanned and marked with the racenumber.



02

01

#### **Collecting tires**

When entering for Qualifying, Heat or Final, the driver shows his badge to collect his set of tires. The option to take also the wet tires is only so if the Race Director declared the session to a WET RACE.



#### **Returning tires**

After Qualifying and Heat the driver returns the tires to the tires allocated place. Drivers who are not placed for the Finals can collect their tires after the respective FINAL.



#### Non Qualifying – Warm Up

It is not allowed to use Parc Fermé tires during Non Qualifying and or Warm Up sessions.





## GENERAL (PADDOCK) INFORMATION

<b>Allocated place</b> The driver and team are responsible for the d
<b>Spilling lubricants</b> It is not allowed to spill any lubricants on the
<b>Heating up engines</b> It is not allowed to heating up engines.
Just firing up the engine (to check if it starts)
<b>Used tires</b> Place your used tires in front of your tent. Me
Fire extinguishers
Fire extinguishers should be placed on a visi
two.
Electronic vehicles

Electronic vehicles, like steps, bikes, etc. are not allowed in the Paddock, Servicing Parc, Parc Fermé and Restaurant area

allocated place.

16

surface. Offenders can be penalized by the trackowner

is allowed.

embers from the track will collect them a few times a day.

ble spot in the tent. Minimum one per driver and per 4 drivers

## GENERAL (PADDOCK) INFORMATION

#### Cars

Personal cars are not allowed in the Paddock.

## 80

09

07

#### **Opening hours**

Respect the opening hours from the Paddock and Restaurant

#### After the event

Since we are all guests at Karting des Fagnes we must behave us as guest. Take care that after the event you leave your allocated place in a proper and clean way.



# "You can't win the race on the first lap,...

# ...but you can certainly lose it"

# Thank you for your attention